

FTSE World Inflation-Linked Securities Index (WorldILSI)

Sovereign | Multi-Currency

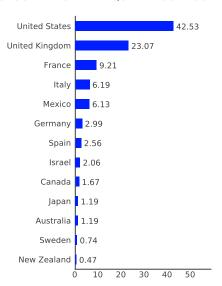
The FTSE World Inflation-Linked Securities Index (WorldILSI) measures the returns of inflation-linked government bonds with fixed-rate coupon payments that are linked to an inflation index. The WorldILSI measures the performance of debt from thirteen countries¹ denominated in eleven currencies and can be used as a benchmark for investors who are concerned with real, rather than notional, returns. Sub-indices are available in any combination of currency, maturity, and rating.

INDEX PROFILE

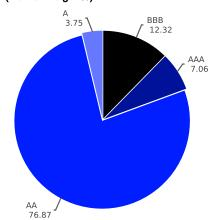
Description	# of Issues	Par Amount*	Market Value*	Market Weight (%)	Average Coupon (%)	Average Life (Years)	Real Yield	Real Yield Duration
WorldILSI	167	2,463.22	2,932.97	100.00	1.04	10.74	1.57	9.53
1-3 Years	26	402.56	488.75	16.66	0.82	2.00	2.05	1.96
3-5 Years	27	509.00	619.74	21.13	1.15	4.02	1.40	3.89
5-7 Years	17	259.98	325.07	11.08	0.78	6.04	1.25	5.81
7-10 Years	24	475.76	531.21	18.11	0.93	8.54	1.39	8.16
10+ Years	73	815.93	968.19	33.01	1.24	22.03	1.64	18.96
United States	47	1,135.89	1,247.37	42.53	0.81	7.92	2.01	6.77
Canada	8	33.95	48.98	1.67	2.06	17.83	1.67	13.61
Mexico	9	195.37	179.67	6.13	3.79	13.22	5.16	8.89
Australia	7	26.84	34.82	1.19	1.66	9.06	1.36	7.62
New Zealand	4	10.83	13.91	0.47	2.52	9.94	2.45	8.34
Japan	7	31.08	34.97	1.19	0.06	5.26	-1.09	5.26
EUR	37	495.12	614.42	20.95	0.94	8.92	0.79	8.25
France	17	211.90	270.06	9.21	0.84	9.22	0.51	8.51
Germany	4	71.55	87.68	2.99	0.23	8.81	0.40	8.61
Italy	12	149.86	181.69	6.19	1.43	9.16	1.39	8.19
Spain	4	61.82	74.98	2.56	0.87	7.45	0.84	7.00
Sweden	6	16.07	21.61	0.74	0.84	4.05	1.36	3.92
United Kingdom	32	463.59	676.66	23.07	0.51	18.86	0.64	16.28
Israel	10	54.48	60.55	2.06	1.02	9.83	1.51	8.40

^{*} In USD billions

GEOGRAPHICAL AND QUALITY COMPOSITION (Market Weight %)

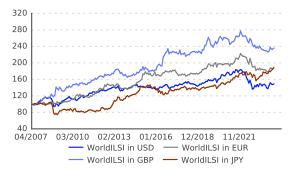


¹ Poland is eligible for inclusion but currently its inflation-linked securities do not meet the minimum size criteria due to large buy-back by the government in February 2014.



Index Quality: Index quality is defined to be the rating assigned by Standard and Poor's Financial Services LLC ("S&P") when it exists. If a bond is not rated by S&P but it is rated by Moody's Investor Service, Inc ("Moody's"), the S&P equivalent of the Moody's rating is assigned. If a bond is split-rated, that is rated investment grade by S&P or Moody's and high yield by the other, index quality is taken to be S&P equivalent of the investment grade rating.

HISTORICAL INDEX LEVEL (Unhedged)



	Return*	Standard Deviation*
WorldILSI in USD	2.39	8.45
WorldILSI in EUR	3.81	7.46
WorldILSI in JPY	3.82	9.99
WorldILSI in GBP	5.20	8.63

^{*} Annualized Since Base Date (in %)

Iseg.com/ftse-russell

ANNUALIZED RETURNS (in %)

	USD		EUR		JPY		GBP	
	Unhedged	Hedged	Unhedged	Hedged	Unhedged	Hedged	Unhedged	Hedged
YTD*	-1.68	-0.77	0.56	-1.16	5.55	-2.24	-0.78	-0.83
1 Year	0.07	-0.00	0.67	-2.00	13.80	-6.05	-2.05	-0.64
3 Years	-4.46	-2.35	-1.73	-4.19	6.10	-5.90	-1.61	-3.16
5 Years	-0.29	0.74	0.49	-1.12	6.15	-2.13	0.33	-0.10

^{*} Not annualized

DESIGN CRITERIA AND CALCULATION METHODOLOGY

Coupon: Fixed-rate

Currency: AUD, CAD, EUR, GBP, ILS, JPY, MXV, NZD, PLN, SEK, USD

Minimum Maturity: At least one year

Minimum Market Size: Entry: At least USD 10 billion. Exit: Below USD 5 billion.

Minimum Size Outstanding: United States: USD 5 billion, Canada: CAD 1 billion, Mexico: MXV 5 billion, Australia: AUD 750 million, New Zealand: NZD 750

million, Japan: JPY 250 billion, Eurozone Markets: EUR 2.5 billion, Poland: PLN 5 billion, Sweden: SEK 10 billion, United

Kingdom: GBP 2 billion, Israel: ILS 5 billion

Minimum Quality: Entry: A- by S&P and A3 by Moody's for all new markets

Exit: Below BBB- by S&P or Baa3 by Moody's

Accessibility: Minimum level of 2. For further details on calibration of Market Accessibility Levels, please see FTSE Fixed Income Country

Classification Process

Weighting: Market capitalization

Rebalancing: Once a month at month end

Reinvestment of cash flows: Intra-month cash flows from interest and principal payments are not reinvested as part of monthly index total return calculations.

Pricing: Refinitiv pricing except for:

- Israel (provided by Tel Aviv Stock Exchange)

- Mexico (provided by Proveedor Integral de Precios S.A. de C.V.)

- Poland (provided by BondSpot)

Calculation Frequency: Daily

Settlement Date: Monthly – Settlement is on the last calendar day of the month.

Daily - Same day settlement except if the last business day of the month is not the last calendar day of the month; then,

settlement is on the last calendar day of the month.

Base Date: April 30, 2007

VENDOR CODES

Bloomberg SBI <GO>; SBBI <GO> Reuters WorldILSI in USD SBILUU <INDEX> WorldILSI in USD .SBILUU WorldILSI in EUR SBILEU <INDEX> WorldILSI in EUR .SBILEU WorldILSI in JPY SBILJU <INDEX> WorldILSI in JPY .SBILJU WorldILSI in GBP SBILGU < INDEX> WorldILSI in GBP .SBILGU

© 2024 London Stock Exchange Group plc and its applicable group undertakings (the "LSE Group"). The LSE Group includes (1) FTSE International Limited ("FTSE"), (2) Frank Russell Company ("Russell"), (3) FTSE Global Debt Capital Markets Inc. and FTSE Global Debt Capital Markets Limited (together, "FTSE Canada"), (4) MTSNext Limited ("MTSNext"), (5) Mergent, Inc. ("Mergent"), (6) FTSE Fixed Income LLC ("FTSE FI"), (7) The Yield Book Inc. ("YB"), and (8) Beyond Ratings S.A.S. ("BR"). All rights reserved.

The FTSE Fixed Income Indices are calculated by or on behalf of FTSE Fixed Income LLC or its affiliate, agent or partner. FTSE International Limited is authorized and regulated by the Financial Conduct Authority as a benchmark administrator.
FTSE Russell® is a trading name of FTSE, Russell, FTSE Canada, MTSNext, Mergent, FTSE FI, VB, and BR. "FTSE®", "Russell®", "FTSE Russell®", "FTSE4Good®", "ICD®", "Morgent®", "WorldBIG®", "WorldBIG®", "USBIG®", "AusBIG®", "Ans BIG®", "The Yield Book®", Beyond Ratings®", and all other trademarks and service marks used herein (Wether registered or unregistered) are trademarks and/or service marks owned or licensed by the applicable member of the LSE Group or their respective licensors and are owned, or used under license, by FTSE, Russell, MTSNext, FTSE Canada, Mergent, FTSE FI,YB, or BR.

All information is provided for information purposes only. All information and data contained in this publication is obtained by the LSE Group, from sources believed by it to be accurate and reliable. Because of the possibility of human and mechanical error as well as other factors, however, such information and data is provided "as is!" without warranty of any kind. No member of the LSE Group nor their respective directors, officers, employees, partners or licensors make any claim, prediction, warranty or representation whatsoever, expressly or impliedly, either as to the accuracy, timeliness, merchantability of any information or of results to be obtained from the use of the FTSE Russell Indices or the fitness or suitability of the FTSE Russell Indices for any particular purpose to which they might be put. Any representation of historical data accessible through FTSE Russell Indices is provided for information purposes only and is not a reliable indicator of future performance.

No responsibility or liability can be accepted by any member of the LSE Group nor their respective directors, officers, employees, partners or licensors for (a) any loss or damage in whole or in part caused by, resulting from, or relating to any error (negligent or otherwise) or other circumstance involved in procuring, collecting, compiling, interpreting, analyzing, editing, transcribing, transmitting, communicating or delivering any such information or data or from use of this document or links to this document or (b) any direct, indirect, special, consequential or incidental damages whatsoever, even if any member of the LSE Group is advised in advance of the possibility of such damages, resulting from the use of, or inability to use, such information.

No member of the LSE Group nor their respective directors, officers, employees, partners or licensors provide investment advice and nothing contained in this document or accessible through FTSE Russell Indices, including statistical data and industry reports, should be taken as constituting financial or investment advice or a financial promotion.

Past performance is no guarantee of future results. Charts and graphs are provided for illustrative purposes only. Index returns shown may not represent the results of the actual trading of investable assets. Certain returns shown may reflect back-tested performance. All performance presented prior to the index inception date is back-tested performance. Back-tested performance is not actual performance, but is hypothetical. The back-test calculations are based on the same methodology that was in effect when the index was officially launched. However, back-tested data may reflect the application of the index methodology with the benefit of hindsight, and the historic calculations of an index may change from month to month based on revisions to the underlying economic data used in the calculation of the index.

No part of this information may be reproduced, stored in a retrieval system or transmitted in any form or by any means, electronic, mechanical, photocopying, recording or otherwise, without prior written permission of the applicable member of the LSE Group. Use and distribution of the LSE Group data requires a license from FTSE, Russell, FTSE Canada, MTSNext, Mergent, FTSE FI, YB, BR, and/or their respective licensors.